## Principal Asia Pacific Dynamic Income Fund formerly known as CIMB-Principal Asia Pacific Dynamic Income Fund)-Class USD

31 March 2021

#### **Fund Objective**

The investment objective of the Fund is to aim to provide regular income by investing primarily in the Asia Pacific ex Japan region and at the same time to achieve capital appreciation over the medium to long term.

Currency: USD

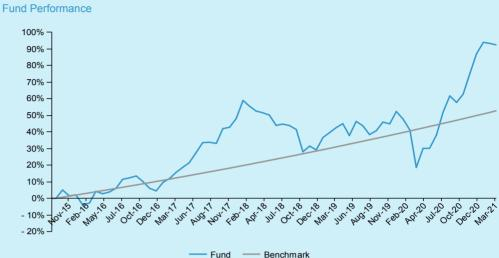
ISIN Code: MYU1002DP005

### Bloomberg Ticker:

#### CPASUSD MK

#### **Fund Information**

Domicile	Malaysia
Base Currency	U.S Dollar
Fund Inception	30 September 2015
Benchmark	8% p.a.
Application Fee	Up to 5.00% of the NAV
Management Fee	Up to 1.50% p.a of the NAV
Trustee Fee	Up to 0.05% p.a. of the NAV
Total Fund Size (USD)	USD 1.24 billion
NAV per unit (As at 31 March 2021)	USD 0.9743
Trustee	HSBC (Malaysia) Trustee Berhad
Custodian	The Hong Kong and Shanghai Banking Corporation Ltd and assets held through HSBC Nominees (Tempatan) Sdn Bhd (in Malaysia) and HSBC Institutional trust Services (Asia) Limited (outside Malaysia)



Past performance does not guarantee future results. Asset allocation and diversification do not ensure a profit or protect against a loss.

Cumulative Performance (%)								
	YTD	1 Month	3 Months	6 Months	s 1-Year	3-Year	5-Year	Since Inceptior
Fund	2.83	-0.43	2.83	21.94	62.21	26.10	84.58	92.37
Benchmark/Target Return	1.94	0.64	1.94	3.92	8.00	25.97	46.93	52.76
Calendar Year Returns (%)			2020	2019	2018	2017	2016	2015
Fund			22.86	17.91	-12.76	41.69	2.38	N/A
Benchmark			8.00	8.00	8.00	8.00	8.00	N/A
			2021	2020	2020	2020	2020	2019
Most Recent Fund Distribution	าร		Jan	Oct	Jul	Apr	Jan	Oct
Gross (Cent/Unit)			0.78	1.30	0.77	0.64	1.34	1.15
Annualised Yield (%)			3.00	3.52	2.36	2.24	3.72	3.52
Most Recent Unit Splits								2020 Dec

Ratio

Note: September 2015 to March 2021.

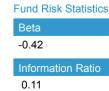
Performance data represents the combined income & capital return as a result of holding units in the fund for the specified length of time, based on bid to bid prices. Earnings are assumed to be reinvested.

Annualised yield is calculated as the most recent monthly dividend distribution multiplied by the Fund's dividend frequency and divided by the latest NAV

Source : Lipper

Fop 10 Holdings		
	Country	% of net assets
Taiwan Semiconducter Manuf	Taiwan	6.11
Samsung Electronics Co. Ltd	South Korea	6.08
Tencent Hldg Ltd	HK, China	4.39
LG Chem Ltd	South Korea	4.34
Volkswagen AG	Germany	3.36
Alibaba Group Holding Ltd	Cayman Islands	3.33
Techtronic Industries Co	HK, China	3.19
HDFC Bank Ltd	India	3.09
Kingboard Laminates Hldg Ltd	HK, China	3.01
AIA Group Ltd	HK, China	3.00

The holdings listed do not constitute a recommendation to purchase or sell a particular security. Cash and/or derivative positions that are not part of the core investment strategy will not be reflected in the top holdings list.

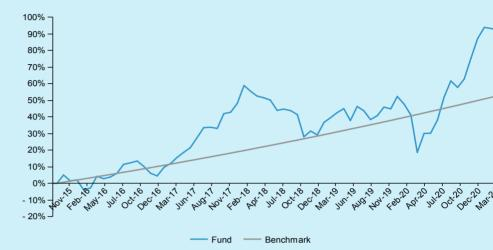


3:4

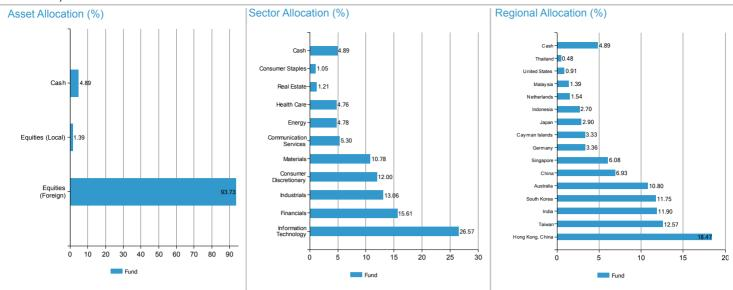
#### Sharpe Ratio 8.34

B years monthly data

# Principal®



## Principal Asia Pacific Dynamic Income Fund formerly known as CIMB-Principal Asia Pacific Dynamic Income Fund)-Class USD



Source: Factset. Fund holdings and allocations shown are unaudited and may not be representative of current or future investments. Percentages may not add up to 100% due to rounding and/or inclusion or exclusion of cash will not be reflected in the top holdings list.

#### Fund Manager's Report

The Fund was down by -0.43% in USD terms in March, underperforming the absolute return benchmark by 107bps.YTD, the Fund is up 2.83%, outperforming the absolute return benchmark by 89bps.

The MSCI AC Asia Pacific ex Japan Index declined by 2.3% in USD terms in March 2021 led by Singapore and India while China and Indonesia lagged. The soft patch in Asian equities since mid-February was due to a stronger US\$ and higher US Treasury yields. Rising yields resulted from the market's assessment of expected growth and inflation from the extraordinary amount of fiscal stimulus. Governments around the world, together with the central banks, continue to be focused on ensuring that the economy recovery continues. The pace of the roll-out of the vaccines and improving employment rate remain the key objectives. Higher bond yields from a firmer recovery are not likely to derail equities. The US Fed has consistently guided that it will keep interest rates low and continue to buy assets until the economy is much healthier. Its "average inflation targeting" regime adopted last year means it will look through the spike in inflation over the next few months. The desire to seek "broad based and inclusive" strength in the jobs market means that the breadth of the recovery is as important as the unemployment number. Liquidity will continue to be ample and fund flows are more likely to move to Asia given that (1) Asia is still under-owned, (2) earnings growth momentum is strong and (3) valuation is still attractive relative to global equities. The main risks that could derail the positive fundamental outlook are (1) earlier than expected tapering of balance sheet, (2) slower take-up of vaccines or any sharp surge in Covid cases leading to slower than expected economic recovery and (3) stronger than expected USD. We remain positive on Asian equities. We expect a broadening out of economic recovery and we maintain our tilt to cyclical or economic sensitive names. Recently, we have been adding exposure to materials and consumer discretionary. The focus continues to be on quality companies which are long term winners, or benefit from structural changes in their respective industries.

\*Based on the fund's portfolio returns as at 15 March 2021, the Volatility Factor (VF) for this fund is 15.410 and is classified as "High" (source: FIMM). The VF means there is a possibility for the fund in generating an upside return or downside return around this VF. The Volatility Class (VC) is assigned by FIMM based on quintile ranks of VF for qualified funds. VF is subject to monthly revision and VC will be revised every six months. The fund 's portfolio may have changed since this date and there is no guarantee that the fund will continue to have the same VF or VC in the future. Presently, only funds launched in the market for at least 36 months will display the VF and its VC.

The Manager of the Principal Asia Pacific Dynamic Income Fund (formerly known as CIMB-Principal Asia Pacific Dynamic Income Fund) is Principal Asset Management Berhad. The Manager has appointed Principal Asset Management (S) Pte. Ltd. (formerly known as CIMB-Principal Asset Management (S) Pte. Ltd.) (Company Registration No. 200607208K) as its Singapore Representative and agent for service of process in Singapore. Copies of the prospectus are available from the Singapore Representative at 50 Raffles Place, #22-03A Singapore Land Tower, Singapore 048623 or at www.cimb-principal.com.sg. Investors should read the prospectus before deciding to purchase any units in the Fund ("Units"). The listing of the Units does not guarantee a liquid market for the Units. The value of the Units and the income derived from them, if any, may fall as well as rise. Past performances of the Fund, the Manager are not necessarily indicative of their future performance. The information contained herein is for your general information only and does not have any regard to your specific investment objectives, financial situation and any of your particular needs. You may wish to seek advice from a financial adviser before making a commitment to purchase Units. If you choose not to seek advice from a financial adviser, you should consider whether the Fund is suitable for you.

Although the information contained herein has been taken from sources that are believed to be accurate, no warranty or representation is made as to its correctness, completeness or accuracy. The Manager accepts no liability whatsoever for any direct, indirect or consequential loss arising from any use or reliance of the information herein.

Carefully consider a fund's objective, risks, charges and expenses. Visit www.principal.com.my for a prospectus containing this and other information. Please read it carefully before investing.